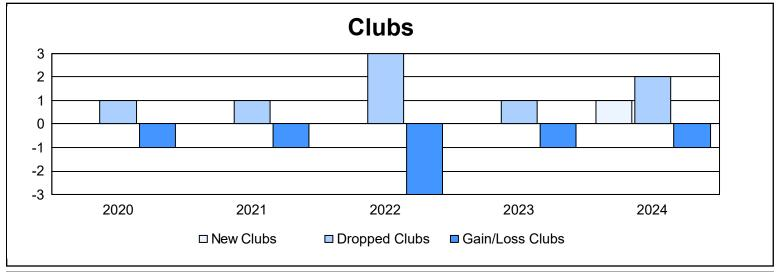
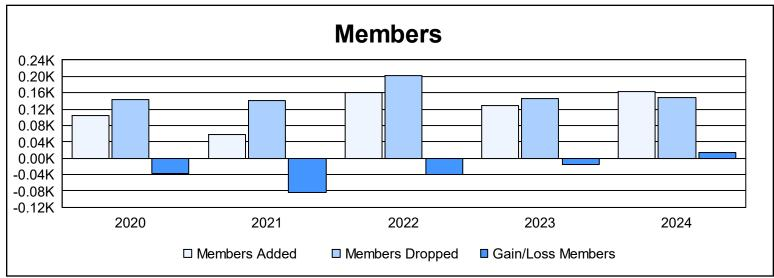
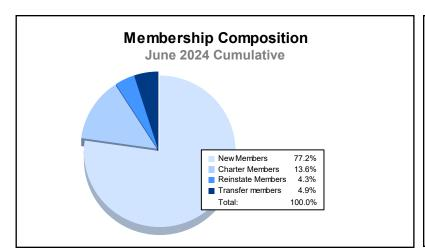
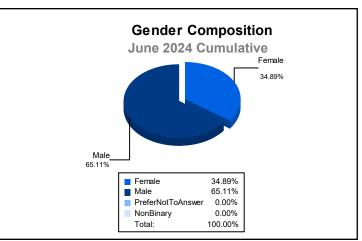
District 4 A3 As of June 2024 Cumulative

Year	New Clubs	Dropped Clubs	Gain/ Loss Clubs	New Members	Charter Members	Reinstate Members	Transfer Members	Total Member Added	Total Members Dropped	Gain/ Loss Members
2019-2020	0	1	-1	100	0	3	2	105	143	-38
2020-2021	0	1	-1	47	3	3	4	57	141	-84
2021-2022	0	3	-3	130	0	18	12	160	201	-41
2022-2023	0	1	-1	106	5	9	9	129	145	-16
2023-2024	1	2	-1	125	22	7	8	162	149	13
Average	0	2	-1	102	6	8	7	123	156	-33









MBR0065 Page 2 of 2 8/14/2024 5:22:55PM